Minnesota

When you consider
everything it takes to
succeed and grow in the
diverse and dynamic
North American
marketplace, few locations
can match Minnesota.



Land Area: 208,820 square kilometers | **Population:** 5.4 million | **Labor Force:** 2.9 million **Gross State Product:** \$289 billion – 17th in the U.S. – tied for 18th in the world with Norway

Per Capita Gross State Product: \$53,340 – 14th in the U.S.

Annual Exports: \$33 billion to 208 countries

Foreign Direct Investment in Minnesota





























Prominent Companies



Just a Few of Minnesota's Leading 500 Companies

- Minnesota is home to 18 companies on the Fortune 500 list of largest publiclytraded firms in the United States.
- Several Minnesota companies make
 the Forbes list of largest privately-held
 companies, including Cargill, one of
 the world's largest multinationals with
 operations in 67 countries.



























Foreign Investment in Minnesota

With all that it has to offer, Minnesota is a great investment.

- 719 foreign-owned companies in Minnesota employ about 101,000 people.
- About 14 percent of all foreign-owned companies operating in the United States are located in Minnesota.
- Over the past two years, foreign-owned companies have invested \$337 million in 31 projects in Minnesota and created 1,670 jobs.











Minnesota's Major Industries



Large Metroplitan Statistical Areas* with the Highest Location Quotients in Medical Devices and Equipment, 2012

Metro Area	Location Quotient	2012 Employment
Minneapolis- St. Paul, MN	5.49	25,777
Salt Lake City, UT	4.39	7,171
San Jose, CA	3.71	9,658
Worcester, MA	2.67	2,226
Madison, WI	2.53	2,051
Boston, MA	2.35	15,520
Indianapolis, IN	2.22	5,220
San Diego, CA	1.98	6,562
Los Angeles, CA	1.83	27,025

Source: Battell/BIO State Bioscience Jobs, Investments and Innovation 2014

Manufacturing

- Minnesota's manufacturing sector is the backbone of the state's economy.
- Manufactured exports exceeded \$19 billion in 2013.

The state is especially strong in high-tech manufacturing, including computers and electronics, medical devices, and vehicles. Food processing is a manufacturing mainstay and many of Minnesota's most recognized brands are on grocery shelves in the Americas, Asia-Pacific, China and Europe.

Biosciences

Minnesota is an international leader in biosciences. We consistently rank as the top U.S. states in key life-science indicators.

 Medical Technology: The state's reputation as a medical device and technology pioneer dates back 75 years and is recognized around the globe. Several of the nation's most innovative medical device companies have a headquarters or significant presence here, including Medtronic, Starkey Laboratories, Inc., Boston Scientific, St. Jude Medical and 3M Healthcare.

Other Key Bioscience Sectors: include pharmaceutical and biologics, human health microbiology, medical genomics, proteomics, stem cell research, bioinformatics, and animal science research. Biomaterials companies also produce everything from clothing and textiles to bottles, films and packaging from renewable polymers.



^{*(}Total Private Employment Greater than 250,000)

Minnesota's Major Industries

Clean Tech and Renewable Energy

Ranked in the top five states for clean technology and renewable energy, Minnesota has thriving industry clusters in green chemistry and biomaterials, green building technologies, wind and solar power, biofuel, and water filtration and conservation.

Water Technology

- Many of the world's largest water and wastewater treatment companies have headquarters in Minnesota, including Pentair, 3M, and Ecolab.
- With about \$730 million in foreign sales, Minnesota is among the top 10 exporters of water and wastewater treatment technology in the United States.

Wind Power

 With about 3,000 megawatts of installed wind capacity, Minnesota ranks 7th in the United States.

Solar Power

- Aggressive government policies favoring renewable energy coupled with commercial interest from multinational giants like 3M and scores of smaller companies are driving steady growth in solar power.
- Minnesota has more annual average hours of sunlight than Germany, the world's top photovoltaic market.



Minnesota's Major Assets

Comparison of Airport Departure and Arrival Time Percentages

Departure Airport	2012 % On Time	
Seattle, WA (SEA)	86.91	
Portland, OR (PDX)	87.89	
Minneapolis/St. Paul, MN (MSP)	87.82	
Washington, DC (DCA)	84.4	
Los Angeles, CA (LAX)	81.81	
Houston, TX (IAH)	77.16	

Arrival Airport	2012 % On Time	
Salt Lake City, UT (SLC)	88.55	
Minneapolis/St. Paul, MN (MSP)	87.22	
Charlotte, NC (CLT)	86.2	
Seattle, WA (SEA)	84.95	
Detroit, MI (DTW)	84.9	
Atlanta, GA (ATL)	84.74	
Portland, OR (PDX)	84.59	
Chicago, IL (MDW)	84.48	



Logistics and Infrastructure

Minnesota ranks 2nd in the nation for transportation infrastructure.

Airports

- The Minneapolis-St. Paul International Airport serves 135 nonstop destinations – including 114 domestic and 21 international markets – and more than 33 million passengers each year.
- Most reliable U.S. Airport for on-time departures and arrivals in the Northeast, Midwest, or Southeast.

Railroads

 Twenty railroad companies operate 4,444 route miles of track.



Ports and Waterways

- The state has four ports on Lake Superior, including the Port of Duluth, a multi-modal container facility servicing oceanic ships, including ships sailing to and from Europe and South America.
- The Mississippi River system has five ports and stretches over 222 miles providing access to the Gulf of Mexico.

Roads

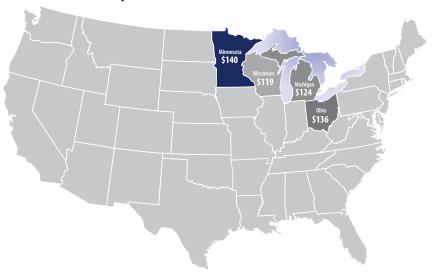
Fifth-largest road system in the U.S.

Minnesota's Major Assets

Workforce

 Minnesota's most important asset – and its key competitive advantage for companies or all kinds – is a workforce known for high skill, high productivity, high motivation and low absenteeism.

Manufacturing Worker Hourly Productivity, Midwest States, 2011



 A national leader in labor-force participation, Minnesota's hard-working ethic is reflected in the third-highest labor force participation rate nationwide (70.4 percent), which exceeded the U.S. rate of 63.3 percent, and is higher than the rates in New Zealand, Canada, Australia, Sweden and the Netherlands.

Labor Force Participation Rate Comparison

Minnesota	70.4%
lowa	69.5%
New Zealand	68.2%
Wisconsin	68.2%
Canada	66.7%
Australia	66.2%
Sweden	65.2%
Netherlands	64.8%
U.S.	63.3%

Minnesota's private sector rate of unionization is 8.4%.

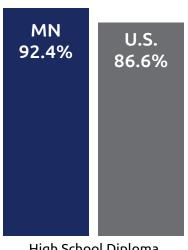


Minnesota's Major Assets


Education

• Of course, a high-quality workforce can only come from an equally high-quality educational system.

Percent of Population with High School Diploma or Higher and Bachelor's Degree or Higher, 2013



High School Diploma or Higher

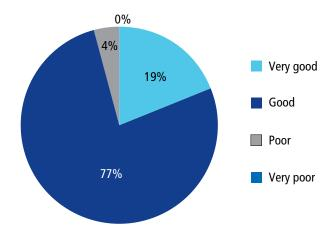


U.S. 29.6%

Bachelor's Degree or Higher

- The state has more than 200 public and private universities, colleges and technical schools that enroll about 385,000 students annually.
- The University of Minnesota ranks 13th in the nation for research and development expenditures (\$847 million) across all fields.

Employment Preparation of Minnesota Graduates 2008-2009



Note: The "very poor" rating had a zero percent response. Source: Minnesota Office of Higher Education.



Taxes and Incentives

- Minnesota exempts capital equipment used in the manufacturing process from the sales tax. There are also several other major exemptions for businesses, including fees for equipment installation and repair; utilities, chemicals and gases used for industrial production; and most services.
- Minnesota exempts personal property like machinery and inventory from the property tax, resulting in a lower effective tax rate for real and personal property. As a result, businesses whose equipment and inventory values are high, relative to their real estate value, pay a lower effective tax rate than in states that impose such taxes.
- Minnesota's single sales apportionment formula greatly reduces corporate income tax liability for companies doing business in the state, especially for manufacturers.



Incentive Program Highlights

Incentives Applicable	Incentive Highlights/Description	Potential Total \$
Minnesota Investment Fund	Form: Low Interest/Forgivable Loan Use of Loan Proceeds: Land, Buildings, Equipment, and infrastructure Conditions: 50% or more of total project costs must be privately financed	\$500,000
Minnesota Job Creation Fund	 Form: Tax Rebate Monetary Award Conditions: \$500,000 investment in real property improvements within one year of MJCF designation 10 new full-time, permanent jobs within two years of MJCF designation Obtain resolution from local government supporting company location 	Up to \$2 million depending on project scope
Minnesota Job Skills Partnership	Form: Grant Conditions: • March from company (may be in-kind) • Private or public educational institution must be accredited	\$400,000

Note: Each of these grants/rebate programs have additional eligibility and project requirements.

World-class Supply Chain



Supply Chain — Made in Minnesota

 Helping a company locate here is just the first step in our relationship with Minnesota businesses. The State provides an array of ongoing services to our business community, such as the Made in Minnesota directory. This online tool helps companies strengthen their supply chains by connecting them to relevant local manufacturers. Explore Made in Minnesota here: https://apps.deed. state.mn.us/mwa/deed/MadeInMNSearch.aspx



Successful Collaboration

At Your Service

Opening doors. Making connections. Finding resources. Solving problems. We're *always* there when you need us.

It starts with expert assistance, devotion to customer service, and responsiveness to your company's specific needs.

All the Answers – Our Business First Stop Assistance Team streamlines the development process for complex startups, expansions or relocations that involve financing, licensing, permitting and regulatory issues that overlap multiple agencies of state government.

Personalized Service – Our expert consultants lead companies step-by-step through the site location process, working closely with state, regional and local jurisdictions, paving the way toward a smooth and successful launch.

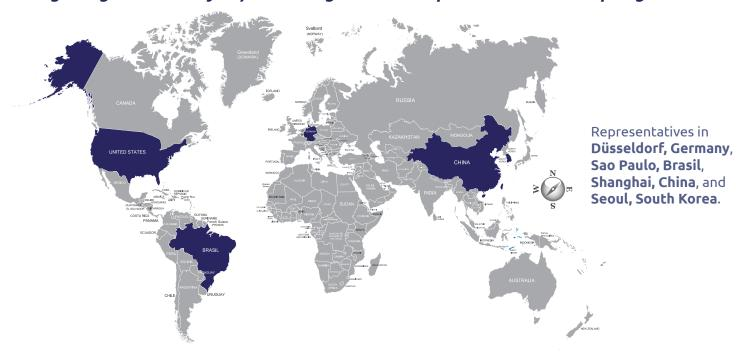
We're Shovel-Ready – Companies working on a tight time frame will find a wide selection of Shovel-Ready Certified Sites. The state works closely with communities to certify that the most time-consuming legal, technical and regulatory aspects of developing commercial and industrial sites are already complete.

Working Together – Minnesota is recognized nationally for its close collaboration with business and industry on workforce training and development, ensuring that companies have a ready supply of highly-skilled workers.

Worldwide Network – With foreign offices in Europe, South America, China and Korea, Minnesota's reputation is fast-growing as a premier North American location. Hundreds of foreign-owned companies from across the globe have invested billions in major operations here because of the unique strategic advantages Minnesota offers.

International Expertise – Once you've expanded operations to Minnesota, the foreign trade experts at the Minnesota Trade Office are ready to assist with all manner of market and industry insights and technical advice, especially in markets you may be targeting from your North American location.

When you invest in Minnesota, we invest heavily in your success – and not just in the beginning. We're with you for the long-term. We're partners. That's our pledge.





Department of Employment and Economic Development

Laurence Reszetar, Director, Foreign Direct Investment Minnesota Trade Office

Department of Employment and Economic Development 1st National Bank Building, 332 Minnesota Street, Suite E200 St. Paul MN 55101 Direct: 651-259-7488

Laurence.Reszetar@state.mn.us http://mn.gov/deed/invest

DEED is an equal opportunity employer and service provider.

This document can be made in available in alternative formats upon request.